

Model shown is the GV70 Premium Line and includes options available at an additional cost.

GENESIS GV70	Model Line		Engine		Colour		Packages		Standalone options
Model Line	Price OTR ⁺		Main standard features						
	Diesel 2.2 8AT AWD (206 bhp) £39,450 Petrol 2.5T 8AT AWD (300 bhp)	Exterior		Dual front LED headlamps (low & high projection) • LED Daytime Running Light (DRL) • LED rear stop lamp • LED rear fog lamps • LED rear combination lamp • Lighting backup guidelines • Wing mirror electrical folding • Standard outside rear view mirror • Outside door handles chrome coating					backup guidelines • Wing mirror electrical
		Wheels	Front brake ventilated d	Front brake ventilated disc 19 inch • Rear brake ventilated disc 18 inch • Alloy wheels 19 inch • Tyre pressure monitoring system					
		Interior		Drink holder center armrest • Black high glossy interior trim • Leather steering wheel • Non heated steering wheel • Standard headlining • Standard sunvisor (driver & passenger) • Standard console box • Console torage b					
		Seats			eadrest adjustment (up/down & tilt ver) • 6:4 split back folding	Memory function for d	lriver & electric adjustment for passeng	er • Electric lumbar	support for driver • Electric height adjuster
Premium Line		Safety	Driver & passenger airba (Multi-Collision Brake) •	•	Front thorax & pelvis, rear thorax &	side curtain (front & rea	ar) airbag • Centre side (front) airbag •	ABS + ESC + DBC +	+ HAC + TSA (Trailer Stability Assist) + MCB
	£41,000	Advanced safety	•	· ·		, ,	Keeping Assist) • FCA (Forward Collision ion Turning) • LFA (Lane Following Assis	,	(car/pedestrian/bicycle) • ISLA (Intelligent
		Infotainment 14.5 inch screen w/ navigation and DAB radio • Apple CarPlay & Android Auto • Genesis Connected Services • Steering wheel audio remote control • Blueto			Bluetooth w/ voi	ce recognition			
	_	Convenience	(auto) • Temporary Mob & passenger's control • rear (lower center conso Console ventilation duc	ility Kit (TMK) • Auto hig 8 inch dashboard cluster ble) • Power outlet for tru	n beam & dusk sensor • Front side TFT display • Paddle shifter • Fron nk • USB charger console front (2 p lard air filter • Electrocromatic insi	laminated glass • Winds & rear parking sensors port) • 2x UBS rear • Fron	hield acoustic film • Smart key & butto • RVM (Rear View Monitor camera) w/ t air conditioning w/ dual zone adjustn	on start • Immobiliz dynamic guidelines nent • 2nd row heat	chor: upper & lower (rear) • Child door lock er w/ deadlock • Central door lock driver's : on screen • Rain sensor • Power outlet for ting floor output • Auto window defogger • t adjustable • Rear air condition (manual) •

Model Line	Price OTR ⁺		Variant features - Luxury Line	
		Wheels	Alloy wheels 21 inch (A-Type)	
	Diesel 2.2 8AT AWD (206 bhp) £42,820	Interior	Aluminium interior trim • Heated steering wheel • Leatherette console box	
Luxury Line	Petrol 2.5T 8AT AWD (300 bhp) £44,370	Seats	Leatherette dashboard • Leather seat cover • Heated seats (front)	
		Convenience	Ambient lightning • Rear air conditioning: auto temp. control (3rd zone) • Premium air filter • Electrocromatic wing mirrors	
Model Line	Price OTR ⁺	Variant features - Sport Line		
		Exterior	Sport appearance • Dark chrome finish on grille • Wide bumper grille • Black door beltline • Black detailing on doors	
	Diesel 2.2 8AT AWD (206 bhp)	Wheels	Alloy wheels 19 inch (B-Type)	
Sport Line	£41,800 Petrol 2.5T 8AT AWD (300 bhp) £43,350	Interior	Aluminium interior trim • Heated steering wheel • Leatherette console box	
		Seats	Leatherette dashboard • Leather seat cover • Heated seats (front)	
		Convenience	Ambient lightning • Rear air conditioning: auto temp. control (3rd zone) • Premium air filter • Rear side & backlite privacy glass • Electrocromatic wing mirrors	

COLOURS AND TRIM

EXTERIOR COLOURS - PREMIUM LINE



EXTERIOR COLOURS – LUXURY LINE



EXTERIOR COLOURS - SPORT LINE



COLOURS AND TRIM

INTERIOR COLOURS

Premium Line

Luxury Line Standard **Obsidian Black**

Obsidian Black





/anilla Beige / Ob

Vanilla Beige / Ob

Pine Grove / Ocean Waves

Havana Brown / Ocean Waves




elvet Burgundy









Sport Line Optional **Obsidian Black**



Sevilla Red / Obsidian Black



TRIM

Premium Black High Glossy Line



Backlight A



Sport Line



WHEELS AND TYRES







19" Alloy Dark Hyper Silver B-Type Sport Line Standard





Summer Pilot Sport 4 235/55 R19



21" Alloy Dark Sputtering A-Type



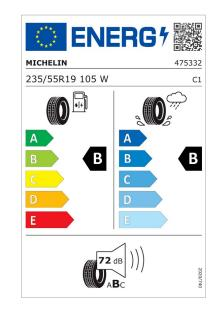


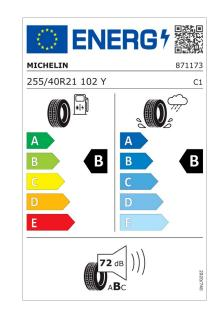
21" Alloy Dark Sputtering B-Type Sport Line Optional

MICHELIN



Summer Pilot Sport 4S 255/40 R21





OPTIONAL EXTRAS

Model Line	Available extras and packs				
	Innovation Pack	Reverse PCA (Parking Collision-avoidance Assist) • Dual front LED headlamps (low & high projection) w/ adaptive driving beam • 12.3 inch dashboard cluster 3D TFT display • Head-up display • FCA-JX (Forward Collision-avoidance Assist - Junction turning & crossing) • RSPA (Remote Smart Parking Assist) • SVM (Surround View Monitor cameras) • Rear seat alert (w/ sensor) • BVM (Blind-spot View Monitor) • HDA (Highway Drive Assist) • Wireless phone charger	£4190		
	Convenience Pack	Electrocromatic outside rear view mirror • Heated seats (front) • Ambient lighting • Heated steering wheel • Rear air condition: auto temp. control (3rd zone) • Premium air filter	£1440		
Premium Line	Wheels	Alloy wheels 21 inch (A-Type)	£1310		
	e-LSD	Electronic limited slip differential	£450		
	Sunroof	Electric panoramic sunroof • Personal lamp (LED)	£960		
	Finger print reader	Finger print reader authentication	£80		
	Innovation Pack	Reverse PCA (Parking Collision-avoidance Assist) • Dual front LED headlamps (low & high projection) w/ adaptive driving beam • 12.3 inch dashboard cluster 3D TFT display • Head-up display • FCA-JX (Forward Collision-avoidance Assist - Junction turning & crossing) • RSPA (Remote Smart Parking Assist) • SVM (Surround View Monitor cameras) • Rear seat alert (w/ sensor) • BVM (Blind-spot View Monitor) • HDA (Highway Drive Assist) • Wireless phone charger	£4190		
	Comfort Seat Pack	Ergo motion seats for driver • Electric lumbar support for passenger • Electric cushion extension (driver) • Side bolster & back cushion adjuster (driver) • Seat air support system (driver) • Ventilated seats (front) • Touch power seat adjustment switch	£1470		
	Nappa Leather Seat Pack	Nappa leather seat cover • Suede headlining • Suede A/B/C pillars • Suede sunvisor (driver & passenger)	£2350		
	Lexicon Audio System	Lexicon audio system • Speakers rear quarter • Tweeter (front & rear), external amp (mid) & center (front)	£790		
Luxury Line	2nd row Comfort Seat Pack	Laminated read glass • Heated seats (front & rear) • Manual rear side curtain • A/C inverter (220 V)	£600		
	Sunroof	Electric panoramic sunroof • Personal lamp (LED)	£1460		
	e-LSD	Electronic limited slip differential	£450		
	Interior trim	Backlight interior trim	£250		
	Finger print reader	Finger print reader authentication	£80		

OPTIONAL EXTRAS

Model Line	Available extras and packs		
	Innovation Pack	Reverse PCA (Parking Collision-avoidance Assist) • Dual front LED headlamps (low & high projection) w/ adaptive driving beam • 12.3 inch dashboard cluster 3D TFT display • Head-up display • FCA-JX (Forward Collision-avoidance Assist - Junction turning & crossing) • RSPA (Remote Smart Parking Assist) • SVM (Surround View Monitor cameras) • Rear seat alert (w/ sensor) • BVM (Blind-spot View Monitor) • HDA (Highway Drive Assist) • Wireless phone charger	£4190
	Comfort Seat Pack	Ergo motion seats for driver • Electric lumbar support for passenger • Electric cushion extension (driver) • Side bolster & back cushion adjuster (driver) • Seat air support system (driver) • Ventilated seats (front) • Touch power seat adjustment switch	£1470
	Nappa Leather Seat Pack	Nappa leather seat cover • Quilting for seats • Suede headlining • Suede A/B/C pillars • Suede sunvisor (driver & passenger)	£2750
	Lexicon Audio System	Lexicon audio system • Speakers rear quarter • Tweeter (front & rear), external amp (mid) & center (front)	£790
Sport Line	2nd row Comfort Seat Pack	Laminated read glass • Heated seats (front & rear) • Manual rear side curtain • A/C inverter (220 V)	£600
	Sunroof	Electric panoramic sunroof • Personal lamp (LED)	£1460
	e-LSD	Electronic limited slip differential	£450
	Interior trim	Backlight interior trim	£250
	Wheels	Alloy wheels 21 inch (B-Type)	£1310
	Finger print reader	Finger print reader authentication	£80

TECHNICAL SPECIFICATIONS

BODY

	2.2D 8AT AWD	2.5T 8AT AWD		
No. of doors / seats	4	4 / 5		
Length / Width / Height (running order)	4715 mm / 1910	mm / 1630 mm		
Wheelbase	287	5 mm		
Track, front / rear	1649 mm / 1641 mm			
Overhang, front / rear	845 mm / 995 mm			
Minimum ground clearance	185 mm			
Minimum turning circle	11.50 m			
Fuel tank capacity	66 L			
Mass in running order (minimum)	2010 kg	1985 kg		
Max. laden mass	2480 kg	2500 kg		
Max. mass on each axle, front / rear	1295 kg	/ 1450 kg		
Max. trailer load, braked	2500 kg			
Max. trailer load, unbraked	750 kg			
Luggage comp. capacity (VDA)	542 L			

DRIVING DYNAMICS AND SAFETY

	2.2D 8AT AWD	2.5T 8AT AWD		
Suspension type, front	Macpher	Macpherson Strut		
Suspension type, rear	Multi Link			
Brake type, front	19 inch disc	,Φ360 mm		
Brake type, rear	18 inch disc, Φ 345 mm			
Euro NCAP rating	5 stars			
Steering ratio	13.9			
Turning radius	5.75	m		
Tyres, front / rear	235/55 R19 255/40 R21			
Rims, front / rear	8.0J x 19 / 8.0J x 19 9.0J x 21 / 9.0J x 21			

FUEL CONSUMPTION AND EMISSIONS - WLTP*

	2.2D 8AT AWD	2.5T 8AT AWD
Low mpg (l/100 km)	25.0 - 29.0 (11.3 - 9.7)	18.7 - 19.3 (15.1 - 14.7)
Mid mpg (l/100 km)	37.0 - 39.6 (7.6 - 7.1)	28.3 - 30.5 (10.0 - 9.3)
High mpg (l/100 km)	46.1 - 46.9 (6.1 - 6.0)	33.1 - 35.9 (8.5 - 7.9)
Extra High mpg (l/100 km)	40.3 - 40.9 (7.0 - 6.9)	29.2 - 31.0 (9.7 - 9.1)
Combined mpg (l/100 km)	38.0 - 40.0 (7.4 - 7.1)	27.9 - 29.7 (10.1 - 9.5)
Combined CO₂ g/km	195 - 185	230 - 216
Emission rating	ting Euro 6D	

PERFORMANCE

	2.2D 8AT AWD	2.5T 8AT AWD
Acceleration 0–62 mph	7.9 sec	6.1 sec
Acceleration 50–75 mph	6.3 sec	4.4 sec
Top speed	133 mph	149 mph

ENGINE

	2.2D 8AT AWD	2.5T 8AT AWD
Cylinder config./valves in-line	I4 / 16-V	ALVE HLA
Effective capacity	2151 cm ³	2497 cm ³
Bore x Stroke	83.0 mm x 99.4 mm	88.5 mm x 101.5 mm
Compression ratio	16	10.5
Max. output	206 bhp / 3800 rpm	300 bhp / 5800 rpm
Max. torque	440 Nm	422 Nm

*The fuel consumption and emission values provided are calculated using the Worldwide Harmonised Light Vehicles Test Procedure (WTLP). WLTP is the new official test regime for passenger cars replacing the New European Driving Cycle (NEDC). Figures shown are for comparability purposes; only compare fuel consumption and CO, figures with other cars tested to the same technical procedures. These figures may not reflect real life driving results, which will depend upon a number of factors including the accessories fitted (post-registration), variations in weather, driving styles and vehicle load. Prices and specifications are accurate at time of publication – August 2021. We reserve the right to make changes at any time, without notice, to prices, colour, materials, specifications and models.

TRANSMISSION

	2.2D 8AT AWD	2.5T 8AT AWD	
Transmission Type of Gearbox	8 speed automatic		
Gear ratios: I	15.495	16.573	
Gear ratios: II	9.647	10.318	
Gear ratios: III	6.293	6.731	
Gear ratios: IV	4.596	4.916	
Gear ratios: V	3.909	4.181	
Gear ratios: VI	3.252	3.478	
Gear ratios: VII	2.548	2.726	
Gear ratios: VIII	2.208	2.362	
Gear ratios: Rev	8.885	9.503	