


GENESIS ELECTRIFIED GV70	Model Line	Þ	Colour Vheels & Tyres Optional Equipment		
Model Line	Price OTR ⁺		Main standard features		
	AWD 360 kW (490 PS) £65,105 +	Exterior	Dual front LED headlamps (low & high projection) • LED Daytime Running Light (DRL) • LED rear stop lamp • LED rear fog lamps • LED rear combination lamp • Lighting backup guidelines • Exterior mirrors electrical adjustment, heated & electrical folding • Outside door handles chrome coating • Upper chrome radiator grille • Auto headlights & dusk sensor • Front side laminated glass • Windshield acoustic film • Puddle lamp with logo		
		Wheels	Front & rear brake ventilated disc • Alloy wheels 19 inch • Tire pressure monitoring system • Preview ECS (Electronic Control Suspension) • Temporary Mobility Kit (TMK)		
		Interior	Cup holder center armrest • Leather steering wheel • Cloth headlining • Cloth A/B/C pillars • Cloth sunvisor (driver & passenger) • Leatherette console box • Console storage box • Rear luggage cover • Ambient lighting • EV mood lighting film garnish • Paddle shifter (lever type) • Electrochromatic inside rear view mirror		
		Seats	Leather & wool woven seat cover • Leatherette dashboard • Manual headrest adjustment (Driver & Passenger) • Electric Seat Adjustment (driver & passenger) • Driver seat with memory function • Electric lumbar support (driver) • Electric height adjuster (driver & passenger) • Electric cushion tilt-up (driver & passenger) • 60:40 split back folding for rear sets		
Sport		Safety	Driver & passenger airbag • Driver knee airbag • Front thorax & pelvis, side curtain (front & rear) airbag • Center side (front) airbag • ABS + ESC + DBC + HAC + TSA (Trailer Stability Assist) + MCB (Multi-Collision Brake) • eCall (Europe) • Isofix child anchor: upper & Iower (rear) • Child door lock (auto) • Rain sensor • Seat occupant detection		
		Advanced safety	HDA (Highway Driving Assist) • SCC (Smart Cruise Control) with stop & start • Rear BCA (Blind-spot Collision-avoidance Assist) • LKA (Lane Keeping Assist) • FCA (Forward Collision-avoidance Assist) (car/pedes- trian/bicycle) • ISLA (Intelligent Speed Limit Assist) • MSLA (Manual Speed Limit Assist) • FCA-J (Forward Collision-avoidance Assist - Junction Turning) • LFA (Lane Following Assist)		
		Infotainment	14.5 inch screen with navigation and DAB radio • Apple CarPlay & Android Auto • Genesis Connected Services • Steering wheel audio remote control • Bluetooth with voice recognition • Speakers front door • Speakers rear door low • Tweeter, external amp & centre (front) speaker • Wireless phone charger • 8 inch dashboard cluster TFT display • Front & rear parking sensors • RVM (Rear View Monitor camera) with dynamic guidelines on screen • Finger print reader authentication		
		Convenience	Electric tilt & telescopic steering wheel with memory function • EPB (Electric Parking Brake) with autohold • Smart key & button start • Immobilizer • Central door lock driver's & passenger's control • USB rear (2 ports) • Drive mode select • Electric rear tailgate opening & height adjustable • Power outlet for rear (lower center console) • Power outlet for trunk (RH) • USB charger console front (2 ports) • Drive mode select • Electric rear tailgate opening & height adjustable • Power outlet for rear (lower center console) • Power outlet for trunk (RH) • USB charger console front (2 ports) • Front air conditioning with dual zone adjustment • Rear air condition (manual) • Console ventilation duct • 2nd row heating floor output • Auto window defogger • Standard interior air filter • Rear side & backlite privacy glass • Trailer package: wiring only		
		BEV specific	400 V / 800 V charging technology • eTerrain Mode • i-Pedal • Smart regenerative braking • Boost mode • Domestic cable (AC) ICCB (in cable control box) type 2 mode 2 • Public charging cable (AC) type 2 mode 3 • Battery heating system • Heat pump • Battery pre-conditioning		

COLOURS AND TRIM


EXTERIOR COLOURS



INTERIOR COLOURS



TRIM





19" Alloy Front Machined Sport





Summer Pilot Sport 4 SUV 235/55 R19 105 W

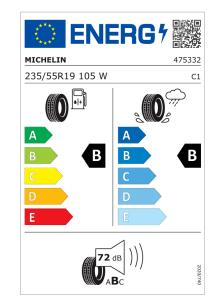


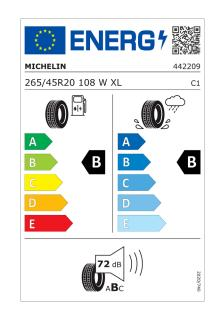
20" Alloy Dark Sputtering Sport





Summer Pilot Sport EV GOE 265/45 R20 108 W XL





OPTIONAL EQUIPMENT

	Available options		
Sport	Innovation Pack	Reverse PCA (Parking Collision-avoidance Assist) • Dual front LED headlamps (low & high projection) with adaptive driving beam • 12.3 inch dashboard cluster 3D TFT display • Head-up display • FCA-JX (Forward Collision-avoidance Assist - Junction turning & crossing) • RSPA (Remote Smart Parking Assist) • SVM (Surround View Monitor) • Advanced seat occupant detection with radar sensor • BVM (Blind-spot View Monitor) • HDA II (Highway Drive Assist)	
	Convenience Pack	Electrochromatic outside rear view mirror • Heated seats (front) • Heated steering wheel • Rear air condition: auto temp. control (3rd zone) • Premium air filter	£1,200
	Comfort Seat Pack	Ergo motion seats (driver & passenger) (massage function) • Electric lumbar support (passenger) • Electric cushion extension (driver & passenger) • Electric side bolster (driver & passenger) • Lower cushion air support system (driver) • Ventilated seats (front) • Touch power seat adjustment switch	£1,660
	Lexicon Audio System	Lexicon audio system • Speakers rear quarter • Tweeter (front & rear), external amp (mid) & center speaker (front) • Active road noise canceling	
	2nd row Comfort Seat Pack	Laminated rear glass • Heated seats (front & rear) • Manual rear side curtain	
	Nappa Leather Seat Pack	Nappa leather seat cover • Suede headlining • Suede A/B/C pillars • Suede sunvisor (driver & passenger)	£2,350
	Vehicle-to-Load-Package (V2L)	Vehicle to load outside plug • Vehicle to load inside plug	£900
	Sunroof Pack	Electric panoramic sunroof • Personal lamp (LED)	£1,460
	Convenience Pack + 2nd Row Comfort Seat Pack	Laminated rear glass • Heated seats (front & rear) • Manual rear side curtain • Electrochromatic outside rear view mirror • Heated steering wheel • Rear air condition: auto temp. control (3rd zone) • Premium air filter	
	Interior trim	Aluminium interior garnish	£120
	Wheels	Alloy wheels 20 inch	£640
	Brake Caliper White	Brake caliper colour white	£280

TECHNICAL SPECIFICATIONS

BATTERY & E-MOTOR

Drivetrain	AWD
Type of gearbox	1-step gearbox
Total system power	360 kW (490 PS)
Front electric motor	180 kW (245 PS)
Rear electric motor	180 kW (245 PS)
Total max. torque	700 Nm
Type of battery	Li-ion
Battery Capacity	77.4 kWh
Operating Voltage	697 V
Weight	482.3 kg
On Board Charger Power	7 kW (Single-phase) / 11 kW (Three-phase)
Max. charging capability DC	240 kW

CHARGING CABLES

Domestic Cable (AC) ICCB (In cable control box)		
Length	5 m	
Max. Voltage	230 V	
Max. Amperage	10 A	
Туре	Type 2 <-> Type G	
Public charging cable (AC) Type 2 Mode 3		
Length	5 m	
Max. Voltage	480 V	
Max. Amperage	32 A	
Туре	Type 2 <-> Type 2	

BODY

No. of doors / seats	4 / 5
Length/Height	4715 mm / 1630 mm
Width mirror folded	1995 mm
Width mirror deployed	2165 mm
Wheelbase	2875 mm
Overhang, front / rear	845 mm / 995 mm
Minimum ground clearance	174 mm
Minimum turning circle	11.5 m
lass in running order (minimum)	2310 kg
Max. laden mass	2845 kg
Roof load	100kg
Trunk volume rear (min / max)	503 / 1678
Trunk volume front ("Frunk")	25 I
Coefficient of drag	0.29
Max. towing capacity (braked/unbraked)	1800 kg / 750 kg

DRIVING DYNAMICS AND SAFETY

Suspension type, front	Mcpherson Strut
Suspension type, rear	Multi Link
Brake type, front	ventilated / Φ360X34t
Brake type, rear	ventilated / Ф345X20t

PERFORMANCE

Acceleration 0–100 km/h (Boost deactivated / activated)	4.8 / 4.2 sec
Acceleration 80–120 km/h (Boost deactivated / activated)	2.8 / 2.5 sec
Top speed	146 mph
Noise Level, moving	69 dB(A)

¹ The consumption and emission values shown were determined according to the statutory legal measurement procedures. The fuel consumption and emission values shown are based on the Worldwide Harmonised Light Vehicles Test Procedure (WLTP). Further information on the WLTP measurement procedures can be found at https://www.genesis.com/uk/en/wltp.html. Due to the more realistic test conditions, the fuel consumption and CO_2 emission values measured in accordance with the WLTP are often higher than those measured according to the NEDC.

² The electric energy consumption, charge time and performance figures may not reflect real life driving results, which will depend upon a number of factors including the starting charge of the battery, accessories fitted (post-registration), variations in weather, driving styles and vehicle load. The optional equipment you have selected during configuration may result in your configured model corresponding to a different approved vehicle type than a vehicle without the optional equipment. This may also cause deviations in the values for the configured model.

³ Only with 350 kW ultra-rapid chargers which are not widely available in the UK.

Published in October 2023 | Prices are subject to change

ELECTRIC ENERGY CONSUMPTION WLTP 1,2

Electric consumption combined	19.2 kWh/100 km	
Electric consumption city	14.8 kWh/100 km	
Range combined	283 miles	
Range city	367 miles	

CHARGING TIME²

18 Minutes ³	
73 Minutes	
7h 20m	
34h 20m	

VEHICLE TO LOAD CAPACITY

Max. power

3.7 kW