

Model shown is the G80 Premium and includes options available at an additional cost. All prices are recommended retail prices of Genesis Motor UK Limited incl. statutory VAT. Additional delivery costs, which vary according to your location, may apply.

NESIS G80	Model Line	•	Engine	 	Colour	 	Optional Equipment
Model Line	Price OTR ⁺			Main stand	dard features		
		Exterior	Dual front LED headlamps (low & high projection) Outside rear mirrors electrical adjustment, heater				
		Wheels	Front & rear brake ventilated disc • Brake caliper colour silver with GENESIS lettering • Alloy wheels 19 inch (A-Type) • Michelin summer tyre (Pilot Sport 4) • Tyre pressure monitoring system				Tyre pressure monitoring system
		Interior	Centre armrest with box • Drink holder at centre a storage box with dual pop up	armrest • Black high glossy interior trin	m • Leather steering wheel • Fabric head	llining • Fabric A/B/C pillars •	Fabric sunvisor (driver & passenger) • Console
	Petrol 2.5T 8AT AWD 224 kW (304 PS) L9G1 / GX1	Seats	Leatherette Dashboard • Leatherette seat cover • (driver & passenger) • Electric cushion tilt-up (driv			assenger) • Electric lumbar su	upport (driver & passenger) • Electric height adj
Premium	£45,570 Petrol 2.5T 8AT RWD	Safety	Driver & passenger airbag • Front thorax & pelvis,	rear thorax & side curtain (FF & RR) ai	irbag • Driver knee airbag • Centre side (1	front) airbag • ABS + ESC + H	IAC + MCB (Multi-Collision Brake) • eCall (Europo
	224 kW (304 PS) L9G1 / GX2	Advanced safety	SCC (Smart Cruise Control) with stop & start • BC. Speed Limit Assist) • MSLA (Manual Speed Limit A				
		Infotainment	14.5 inch screen with navigation, DAB radio & Gene wheel audio remote control • Bluetooth • Voice re		lay & Android Auto • Speakers front door •	• Speakers rear door low • Twe	eeter, external amp & centre (front) speaker • Stee
		Convenience	Preview ECS (Electronic Control Suspension) • Ma (manual) • Temporary Mobility Kit (TMK) • Auto he control • 8 inch dashboard cluster TFT display • Ele screen • Rain sensor • Manual rear tailgate openin • Auto window defogger • Cabin Filter • Wireless p	adlights & dusk sensor • Front side lar ectrochromatic inside rear view mirro ng • 12V-Power outlet center console	minated glass • Windshield acoustic film r • Drive mode select • Paddle shifter • Fr	• Smart key & button start • I ront & rear parking sensors • I	mmobilizer • Central door lock driver's & passen RVM (Rear View Monitor) with dynamic guideline


^{*}On The Road' price includes vehicle, number plates, delivery, first registration fee, first year VED (Vehicle Excise Duty), 5-Year Care Plan and VAT.

Vehicles with a retail price over £40,000 (including paint, options, delivery and packs) when new, pay an additional £335 per year on top of the standard rate of VED, for five years from the start of the second year VED.


Model Line	Price OTR [†]	Luxury includes main standard features of Premium		
Petrol 2.5T 8AT AWD 224 kW (304 PS)		Wheels	Alloy wheels 20 inch (A-Type)	
	L9G1 / GX3 £50,870 Petrol 2.5T 8AT RWD 224 kW (304 PS) L9G1 / GX4	Interior	Real wood interior trim • Leather steering wheel heated	
Luxury		Seats	Leather seat cover • Quilting for seats	
£48,870	Convenience	Electric rear tailgate opening • 3-zone climate control • Premium cabin filter		
Model Line	Price OTR ⁺	Sport includes main standard features of Premium		
	Petrol 2.5T 8AT AWD	Exterior	Sports appearance (Specific front & rear bumper, dark glossy chrome grill, dark glossy chrome daylight opening, dark glossy sire sill & trunk lid molding, black bezel at headlamps, specific rear muffler design	
	224 kW (304 PS) L9G1 / GX5	Wheels	Brake caliper colour black with GENESIS lettering • Alloy wheels 19 inch (C-Type)	
Sport Petrol 2.5T 8AT I	£50,770 Petrol 2.5T 8AT RWD	Interior	Carbon or hybrid weaving grain interior trim • Specific 3-spoke steering wheel with stitching • Metal pedals • Suede headlining • Suede A/B/C pillars • Suede sunvisor (driver & passenger) • Leather upper con	
		Seats	Nappa leather seat cover • Quilting for seats	
	£48,770	Convenience	Electric rear tailgate opening • 3-zone climate control • Premium cabin filter	

COLOURS AND TRIM

EXTERIOR COLOURS - PREMIUM




EXTERIOR COLOURS - LUXURY



EXTERIOR COLOURS - SPORT



INTERIOR COLOURS



villa Red / Obisidan Black

Obsidian Black / Sevilla Red

Sport Nappa Leather

Optional





Premium Standard



19" Alloy Design C-Type

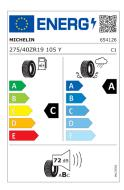
Sport Standard





Summer Pilot Sport 4 245/45 R19 (FW) 275/40 R19 (RW)







20" Alloy Medium Sputtering

Luxury Standard



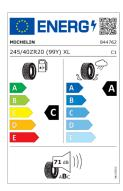
20" Alloy Design B-Type

Sport Optional





Summer Pilot Sport 4 S 245/40 R20 (FW) 275/35 R20 (RW)





OPTIONAL EQUIPMENT

Model Line	Available extras and packs			
Premium Luxury Sport	Innovation Pack	Child door lock (auto) • Reverse PCA (Parking Collision-avoidance Assist) • Dual front LED headlamps (low & high projection) with adaptive driving beam • 12.3 inch dashboard cluster 3D TFT display • Head-up display • FCA-JX (Forward Collision-avoidance Assist – Junction Turning & Crossing) • RSPA (Remote Smart Parking Assist) • SVM (Surround View Monitor cameras) • Rear seat alert • BVM (Blind-spot View Monitor) • HDA (Highway Driving Assist) II	£3,620	
эрогс	Sunroof	Electric panoramic sunroof • Personal lamp (LED)	£1,460	
	Comfort Seat Pack	Electric tilt & telescopic steering wheel with memory seat • Electrochromatic outside rear view mirror • Memory function for driver • Ergo motion seats (driver & passenger) • Passenger seats adjustment on side bolster for rear leg room • Electric cushion extension (driver & passenger) • Electric side bolster cushion & back cushion air support system (driver & passenger) • Ventilated seats (front) • Touch power seat adjustment switch	£2,070	
	Lexicon Audio System	Lexicon audio system • Speakers rear package tray • Tweeter (FRT & RR), external amp (MID), centre (FRT) & Surround Sound	£790	
Only available on Luxury & Sport	Nappa Leather Seat Pack (Already included on Sport)	Nappa leather seat cover • Suede headlining • Suede A/B/C pillars • Suede sunvisor (driver & passenger) • Leather upper console	£2,580	
	Comfort Seat & Executive Pack	Electric tilt & telescopic steering wheel with memory seat • Electrochromatic outside rear view mirror • Memory function for driver • Ergo motion seats (driver & passenger) • Passenger seats adjustment on side bolster for rear leg room • Electric cushion extension (driver & passenger) • Electric side bolster cushion & back cushion air support system (driver & passenger) • Touch power seat adjustment switch • Laminated rear glass • Electric adjustment for rear seats • Rear centre armrest with controls • Heated seats (front & rear) • Ventilated seats (front & rear) • Front & rear soft door close • Dual rear monitor • Manual rear side curtain • Electric rear glass curtain • Wireless phone charger rear and USB data port (replacing USB Charger (2 Ports))	£6,270	
	Brake Caliper Color	Red	£290	
Only available on Sport	Wheels	Alloy wheels 20 inch (B-Type)	£640	

BODY

	2.5T AWD AT8	2.5T RWD AT8	
No. of doors / seats	4 / 5		
Length / Width / Height (running order)	4995 mm / 1925 mm / 1465 mm		
Wheelbase	3010 mm		
Width, mirror folded / deployed	1970 mm / 2115 mm		
Track, front / rear	1630 mm	/ 1637 mm	
Overhang, front / rear	845 mm / 1140 mm		
Minimum ground clearance	140 mm		
Minimum turning circle	11.62 m		
Fuel tank capacity	65 I		
Mass in running order (minimum)	1930 kg	1860 kg	
Max. load mass	2450 kg	2380 kg	
Max. mass on each axle, front / rear	1300 kg / 1405 kg		
Luggage comp. capacity (VDA)	424		
Roof load	100 kg		
Coefficient of drag	0.27		

TRANSMISSION

	2.5T AWD AT8	2.5T RWD AT8
Transmission Type of Gearbox	8 speed automatic	
Gear ratios: I	3.6	665
Gear ratios: II	2.3	96
Gear ratios: III	1.6	10
Gear ratios: IV	1.190	
Gear ratios: V	1.000	
Gear ratios: VI	0.832	
Gear ratios: VII	0.643	
Gear ratios: VIII	0.556	
Gear ratios: Rev	2.3	273

DRIVING DYNAMICS AND SAFETY

	2.5T AWD AT8	2.5T RWD AT8	
Suspension type, front	Mult	i Link	
Suspension type, rear	Multi Link		
Brake type, front	4 pot-caliper b	rake, Φ 360 mm	
Brake type, rear	1 pot-caliper brake, Φ 345 mm		
Euro NCAP rating	5 stars		
Steering ratio	11.20		
Tyres, front / rear	245/45 R19	/ 275/40 R19	
Tyres, Hone / Tear	245/40 R20 / 275/35 R20		
Dime front / roar	8.5J x 19 / 9.5J x 19		
Rims, front / rear	8.5J x 20 / 9.5J x 20		

ENGINE

	2.5T AWD AT8	2.5T RWD AT8
Cylinder config./valves in-line	I4 / 16-V	ALVE HLA
Effective capacity	249	7 cm ³
Bore x Stroke	88.5 mm x 101.5 mm	
Compression ratio	10.5	
Max. output	224kW (304 PS) / 5800 rpm	
Max. torque	422 Nm / 1650~4000 rpm	

FUEL CONSUMPTION AND EMISSIONS - WLTP*

	2.5T AWD AT8	2.5T RWD AT8
Low	19.8 - 20.0 mpg (14.3 - 14.1) /100 km	20.9 - 21.2 mpg (13.5 - 13.3) l/100 km
	(14.5 - 14.1) 1/ 100 kill	(13.3 - 13.3) 1/ 100 KIT
Mid	30.3 - 31.3 mpg	33.3 - 34.4 mpg
MIG	(9.3 - 9.0) l/100 km	(8.5 - 8.2) l/100 km
I II all	36.0 - 37.2 mpg	39.4 - 40.3 mpg
High	(7.9 - 7.6) I/100 km	(7.2 - 7.0) l/100 km
Francisco.	32.9 - 33.5 mpg	35.1 - 36.8 mpg
Extra High	(8.6 - 8.4) I/100 km	(8.0 - 7.7) I/100 km
Combined	30.5 - 31.2 mpg	32.9 - 33.9 mpg
Combined	(9.3 - 9.1) l/100 km	(8.6 - 8.3) I/100 km
Combined CO2	210 - 205 g/km	195 - 189 g/km
Emission rating	Eur	ro 6D

PERFORMANCE

	2.5T AWD AT8	2.5T RWD AT8
Acceleration 0–62 mph	6.3 sec	6.0 sec
Acceleration 50–75 mph	4.2 sec	4.0 sec
Top speed	155 mph	

Published in August 2023 | Prices are subject to change

^{*}The consumption and emission values shown were determined according to the statutory legal measurement procedures. The fuel consumption and emission values shown are based on the Worldwide Harmonised Light Vehicles Test Procedure (WLTP). Further information on the WLTP measurement procedures can be found at https://www.genesis.com/uk/en/wltp.html. Due to the more realistic test conditions, the fuel consumption and CO₂ emission values measured in accordance with the WLTP are often higher than those measured according to the NEDC.